

# KRAISSL DUPLEX STRAINERS AND FILTERS **MODEL 72 and 72H SERIES - CAST IRON - NPT PORTS**

Pressure Range - 200 to 400 PSIG





### **PURPOSE**

Kraissl pipeline strainers and filters protect pumps, nozzles, valves, heat exchangers and other expensive pipeline equipment from harmful contamination by catching dirt and debris.

### APPLICATION

Kraissl duplex strainers and filters provide a simple, cost effective way to separate particle impurities from fluid systems. Duplex strainers are ideal for applications where continuous flow must be maintained, with no flow interruption for basket cleaning.

KraissI strainers are listed by Underwriters Laboratories, Inc. (U.L.), and are individually tested to U.L. quality control specifications. These cast pipeline strainers are manufactured according to international standard A.S.T.M. F1199 for use in industrial and marine applications.

### **DESIGN SPECIFICATIONS**

Model 72 and 72H series duplex strainers are furnished in both standard or high pressure models with NPT port connections. Flanged models are also available, described in other bulletins. Internal channels are 100% full-flow, having the same cross-sectional area as the equivalent pipe size. Standard pressure models are furnished with our quick-opening, hand-clamp closure for easy access. High pressure models are furnished with stud-andnut body cover closure. Refer to our drawings A2333A and A2334A for sizes, ratings and dimensions.

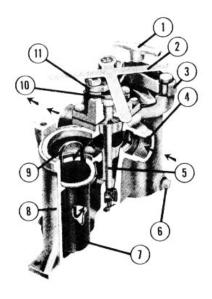
Materials of construction include rugged cast iron bodies, covers, and valve plugs, and brass, carbon steel, stainless steel or monel baskets. Special valve plugs can also be furnished in stainless steel or other materials.

These duplex strainers have a built-in, tapered plug valve that directs flow through either side without shutting off the flow. A valve handle guard shields the side in use. The standard valve handle swings over the inlet port. Special reverse valve handles that swing over the outlet port can also be furnished. Drain plugs are provided in each of the valve and basket chambers. An adjustable locking flange holds the valve plug on its seat. A separate, external gland is provided to allow easy access to valve stem packing without complete disassembly, even while in service.

Strainer baskets are fabricated from perforated metal. The smallest common perforation size is 1/64 inch in brass and 1/32 inch in stainless steel. Filter baskets are manufactured by using fine mesh wire cloth over supporting perforated metal. Interchangeable strainer, filter and double element baskets provide a flexible range of operating choices. The basket is held on its seat by a spring basket handle. Normal flow is through the interior of the basket which then contains the collected debris when the basket is lifted out for cleaning. Reverse flow is also possible if desired. Magnet inserts are available to help eliminate fine metallic ferrous particles.

All high pressure models with stud-and-nut closure are supplied with balancing valve assemblies to equalize pressure and ease valve turning. These should be specified on standard pressure models when used above the following pressures: 3/4" through 1-1/2" inclusive, 100psig; 2" & 2-1/2", 80 psig.

An optional lifting jack can be provided to lift the valve plug off its seat for ease in valve turning in rough service.



#### **FEATURES**

- 1 Hand clamp requires no special tools on low pressure models.
- 2 Valve handle shields side in use.
- 3 Accessible swing yoke closure for easy basket cleaning.
- **Continuous flow without** interruption during changeover.
- Tapered valve plug for durability.
- Drain connections on each basket chamber.
- Interchangeable strainer, filter and double element baskets.
- 8 Bodies individually pressure tested to U.L. specifications.
- 9 Spring handle holds basket on seat.
- 10- Independent gland for external stem packing access.
- 11- Adjustable locking flange establishes valve clearance.

KRAISSL COMPANY, INC.

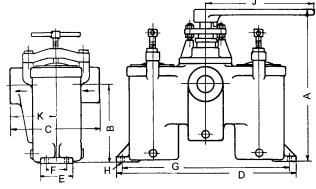
A1430B (9611)

# KRAISSL CAST IRON\* DUPLEX STRAINERS THREADED (NPT) PORTS

# MODEL 72 SERIES HAND CLAMP (YOKE) CLOSURE

For Standard Pressure to 200 psig

MOD NO	PIPE SIZE NPT	APPROX NET WGT LBS	Α	В	С	D	E	F	G	Н	J	К
72-31D	3/4	33	10 1 <i>/</i> 8	51/16	51/4	10 7/8	2 1/4	1 1/2	10 1 <i>1</i> 8	7/16	8 1 <i>1</i> 8	2 3/4
72-33D	1	33	10 1 <i>f</i> 8	5 1/16	5 1/4	10 7 <i>/</i> 8	2 1/4	1 1/2	10 1 <i>1</i> 8	7/16	8 1 <i>1</i> 8	2 3/4
72-31	3/4	42	12 1/4	5 5/8	63/4	141/2	2 3/4	1 3/4	13 1/2	7/16	12 1/8	3 5/8
72-33	1	42	12 1/4	5 5/8	6 3/4	141/2	23/4	1 3/4	13 1/2	7/16	12 1/8	35/8
72-35	1 1/4	56	13 1/4	6 3/4	7 5/8	15 1/4	2 3/4	1 3/4	14 1/4	7/16	12 1/8	3 7/8
72-37	1 1/2	56	13 1/4	6 3/4	7 5/8	15 1/4	2 3/4	1 3/4	141/4	7/16	12 1/8	3 7/8
72-39	2	115	143/4	7 7/8	10 5/8	20 1/2	3	1 7/8	19 1/2	9/16	12 1 <i>/</i> 8	5 9/16
72-41	2 1/2	115	143/4	7 7/8	10 5/8	20 1/2	3	1 7 <i>1</i> 8	19 1 <i>1</i> 2	9/16	12 1/8	5 9/16

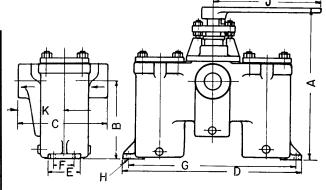


(UL) Underwriters Laboratories Inc.®

# MODEL 72H SERIES STUD AND NUT COVER CLOSURE

For High Pressure to 400 psig

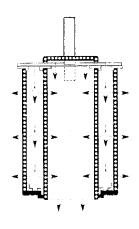
MOD NO	PIPE SIZE NPT	APPROX NET WGT LBS	Α	В	С	D	E	F	G	Н	J	К
72-31H	3/4	42	12 1/4	5 5/8	63/4	141/2	2 3/4	1 3/4	13 1/2	7/16	12 1 <i>1</i> 8	35/8
72-33H	1	42	12 1/4	5 5/8	63/4	141/2	2 3/4	1 3/4	13 1/2	7/16	12 1 <i>1</i> 8	35/8
72-35H	1 1/4	56	13 1/4	6 3/4	7 5/8	15 1/4	2 3/4	1 3/4	141/4	7/16	12 1 <i>/</i> 8	3 <i>7/</i> 8
72-37H	1 1/2	56	13 1/4	6 3/4	7 5/8	15 1/4	2 3/4	1 3/4	141/4	7/16	12 1 <i>1</i> 8	37/8
72-39H	2	115	143/4	7 7 <i>1</i> /8	10 5/8	20 1/2	3	1 7/8	19 1/2	9/16	12 1 <i>1</i> 8	5 9/16
72-41H	2 1/2	115	143/4	7 7/8	10 5/8	20 1/2	3	1 7/8	19 1/2	9/16	12 1 <i>/</i> 8	5 9/16



Dimensions are in inches and subject to casting and production variations.

# DOUBLE ELEMENT BASKETS

These units can be supplied with our patented double-element baskets which are easily disassembled for cleaning and provide greater straining areas in the same housing.



A1430B (9611)

### SINGLE ELEMENT BASKET DATA

Use Double Element Baskets for greater straining area.

	INCH PIPE SIZE	INTERNAL PIPE AREA			TOTAL	APPRO	K. OPEN	RATIO OF OPEN		
MODEL			BASKET DIMENSIONS		SCREEN AREA	SCREE	N AREA	AREA TO PIPE AREA		
NO.						SQ.	IN.			
						1/16" HOLE	1/32" HOLE	1/16" HOLE	1/32" HOLE	
		SQ. IN.	O. D.	LENGTH	SQ. IN.	DIA.*	DIA.**	DIA.*	DIA.**	
72-31D	3/4	0.533	1 15/16	3 15/16	26.9	10.8	7.5	20.3:1	14.1:1	
72-33D	1	0.864	1 15/16	3 15/16	26.9	10.8	7.5	12.5:1	8.7:1	
72-31(H)	3/4	0.533	1 15/16	3 15/16	26.9	10.8	7.5	20.3:1	14.1:1	
72-33(H)	1	0.864	1 15/16	3 15/16	26.9	10.8	7.5	12.5:1	8.7:1	
72-35(H)	1 1/4	1.495	2 9/16	5	45.4	18.2	12.7	12.2:1	8.5:1	
72-37(H)	1 1/2	2.036	2 9/16	5	45.4	18.2	12.7	8.9:1	6.2:1	
72-39(H)	2	3.355	3 1/2	5 1/8	66.0	26.4	18.5	7.9.:1	5.5:1	
72-41(H)	2 1/2	4.788	3 1/2	5 1/8	66.0	26.4	18.5	5.5:1	3.9:1	

<sup>\*</sup> Based on 40% open area.

## **OTHER PRODUCTS**

Our product lines of bronze, steel and stainless steel simplex and duplex strainers including flanged, NPT and weld-end models are covered in separate bulletins. Units can also be furnished in other special metals and higher pressure / temperature ratings.

<sup>\*</sup>ASTM A126 Class B.

<sup>\*\*</sup>Based on 28% open area.



# Represented By: **Power Equipment Company**

2011 Williamsburg Road Richmond, VA 23231 Ph. 804-236-3800 Fx. 804-236-3882 www.peconet.com